









# Security you can always keep an eye on.

The new CISA Mito Sensor lock provides assisted access on fire doors installed in passageways and emergency exits.
The lock's electronic board verifies if the handle is enabled or disabled to open from outside

By connecting the LED to the lock, the **sensors** on the board will **signal** to the user if the door can be opened from outside or not.

The system is activated using the most common access solutions such as buttons, badges, keypads, etc.

When combined with the two-colour LED, the **status of the handle is always known**, and provides the user with immediate feedback on whether the door is open or closed.

The **MITO SENSOR** lock can be installed with CISA panic exit devices, offering a complete, efficient and personalised solution thanks to:



Non-handed design: used on both left and right hand doors; the hand can be selected by moving a small lever on the lock.



The opening time can be set by turning the selector located directly on the lock to any position between a minimum and a maximum reference.



Installation with either DC or AC power supply.

The lock is **CE certified** and tested for 200,000 cycles in accordance with reference standards.

# The status of the door?

With Mito Sensor it is always known, thanks to the two-colour LED that signals whether access is possible or not.





Combined with fire doors and panic exit devices, CISA Mito Sensor is the best solution for passageways and emergency exits.
And the status of the handle is always known.







#### **FEATURES**

- Zinc-plated steel case and cover
- Zinc-plated steel 24 mm faceplate
- Zinc-plated steel latchbolt
- 9 mm square spindle
- Non-handed to match the door hand by means of a microswitch setting
- Mechanical hold open device, with handle operated by the key
- For installation on single or double-leaf doors
- 12V and 24V AC/DC power supply voltage
- Variable lock opening time from 3 to 30 s, adjustable by trimmer (factory set time: 10 seconds)
- Pre-set for connection to two-colour red/green LED
- Grade S durability for 200,000 cycles at 50 N

#### SUPPLIED AS STANDARD

- Cylinder fixing screws
- 1.5 m power supply cable

#### **DOCUMENTATION AND COMPLIANCE**

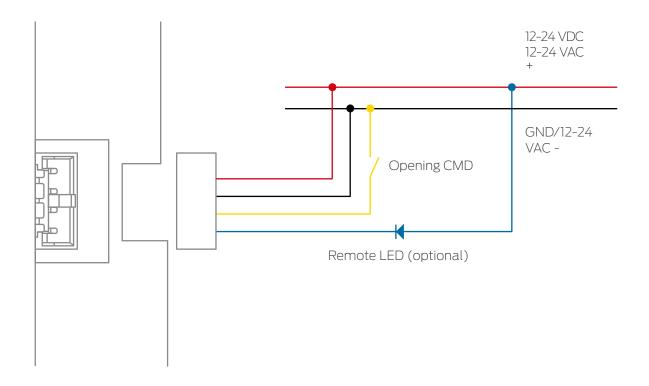
- Instruction sheet available using the QR Code
- Safety and Regulatory Addendum
- Declaration of Performance in compliance with the Construction Products Regulation (305/2011), available on CISA's website
- Declaration of Compliance with REACH regulations and RoHS Directive available on CISA's website
- Certificate of CE compliance in accordance with the Standard available on CISA's website
- Information on disposal available on CISA's website

#### **ON REQUEST**

- Panic exit devices (only for MITO SENSOR PANIC versions) CISA 1596XXXXX, 1597XXXXX, 15961XXXXX
- Striker (see accessories section)
- Square spindle (see accessories section)
- Two-way two-colour red/green LED (see accessories section)

# Wiring diagrams

Galvanically isolated opening contact (free contact).



#### **ELECTRONIC LOCK OPERATION**

- In Fail Safe locks (113205650 and 113215650), when power is removed, the handle is engaged; when power is applied, the handle is "idle".
- In Fail Secure locks (113105650 and 113115650), when power is removed, the handle is "idle"; when power is applied, the handle is engaged.
- The LED signal follows the diagram shown below:

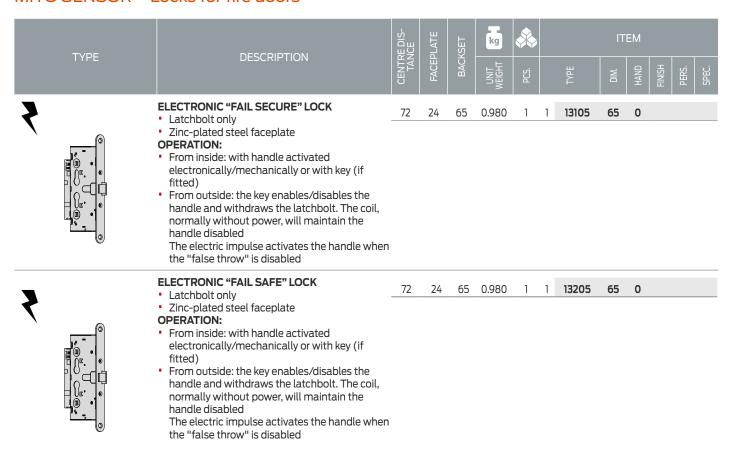
FALSE THROW NOT ENABLED	FALSE THRO	W ENABLED
FALSE I FROW NOT ENABLED	ELECTRICAL IMPULSE	NO ELECTRICAL IMPULSE
GREEN LED	GREEN LED	RED LED

■ After the opening signal has been given, the time the lock will remain open will vary between 3 s MIN and 30 s MAX.

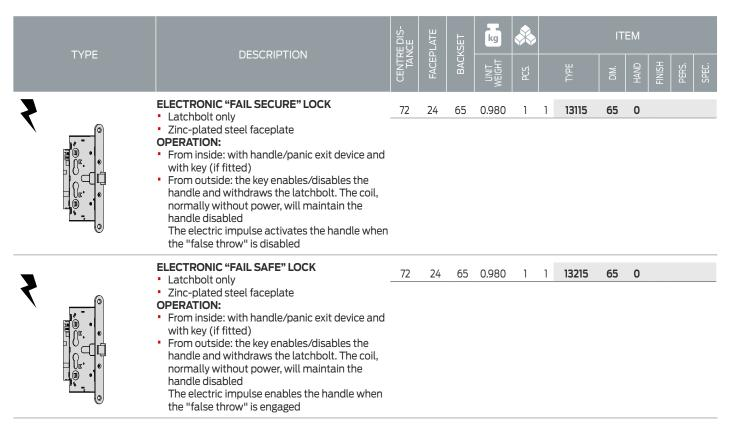
#### MITO SENSOR - ELECTRONIC PANIC FUNCTION LOCKS FOR FIRE DOORS

New version	Description
113115650	FSC PANIC FUNCTION
113215650	FSF PANIC FUNCTION
113105650	FSC NO PANIC FUNCTION
113205650	FSF NO PANIC FUNCTION

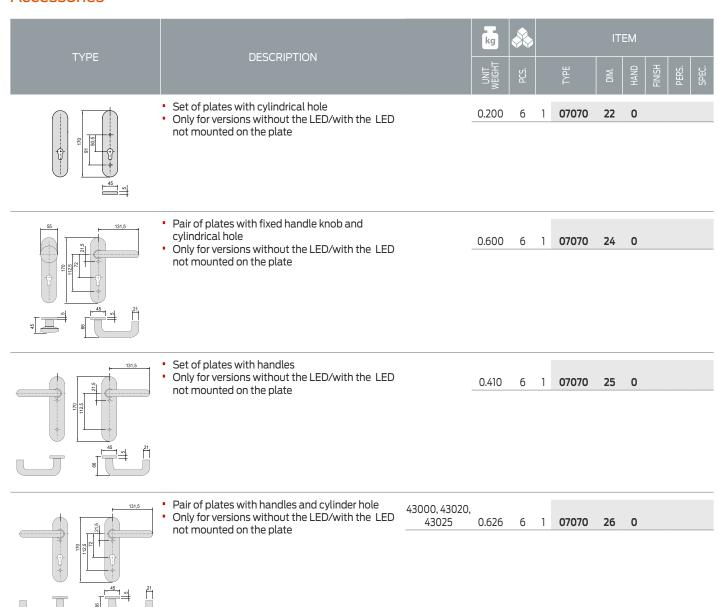
#### MITO SENSOR - Locks for fire doors



#### MITO SENSOR PANIC - Panic function locks for fire doors



#### Accessories





#### Accessories

TVDF	DESCRIPTION.		kg				ITI	EM	ı	ı	
TYPE	DESCRIPTION		UNIT	PCS.		ТҮРЕ	DIM.	HAND	FINISH	PERS.	SPEC.
3 13 235	Zinc-plated steel striker		0.050	20	1	07073	20	0			
2/ 1-55	Steel split square spindle	L=40 L=38	0.060	6	1	07083 07083	50 51	0			
	- -	L=45 L=60	0.060	6	1	07083 07083	52 53	0			
\$ 55	Steel square spindle		0.030	6	1	07083	70	0			
	AC POWER SUPPLY  CE marked, compliant with Directives 2014/30/EU, 2014/35/EU Class 2 (double insulation)  LPS source (in compliance with IEC 62368)  OVP (overvoltage) and OCP (overcurrent) SELV protection  UL94-V0 type plastics  UL Listed or at least UL Recognized product		0.350	1	1	07302	08	0			
	Pair of nylon electrical contacts		0.029	6	1	06510	10	0			
	<ul> <li>Two-way two-colour LED, red LED V = 1.94 V and I = 5.43 mA, green LED V = 2.15 V, I = 5.06 mA</li> </ul>		0.005	6	1	07126	10	0			

#### Accessories for double door

Accessories for double door													
TYPE		CENTRE DIS- TANCE	FACEPLATE	BACKSET	kg			ITEM					
	DESCRIPTION	CENTR	FACE	BAC	UNIT	PCS.		TYPE	DIM.	HAND	FINISH	SPEC	
	FOR SECONDARY LEAF OF A DOUBLE DOOR  • Stainless steel faceplate fin. 20 OPERATION:  • Extended bolts are operated with a lever on the faceplate  • Rods forward strike 17 mm ON REQUEST:  • Inside extended bolts item 1.07088.03.0  • Automatic dogging device item 1.07089.50.0	_1	24		0.360	1	1	43091	00	0			
	FOR SECONDARY LEAF OF A DOUBLE DOOR  • Mito Sensor latchbolt only lock installed on main leaf  • Rod forward stroke 17 mm  OPERATION:  • From inside: with panic exit device  ON REQUEST:  • Inside extended bolts item 1.07088.03.0  • Automatic dogging device item 1.07089.50.0	1 1	24	65 95	0.858	1	1	43190 43190	65 95	0			
	FOR SECONDARY LEAF OF A DOUBLE DOOR  • Mito Sensor latchbolt only lock installed on main leaf  • Rod forward stroke 17 mm  OPERATION:  • From inside: with panic exit device  ON REQUEST:  • Inside extended bolts item 1.07088.03.0  • Automatic dogging device item 1.07089.50.0	1	24	65	0.858	1	1	43191	65	0			
		_1	24	95	1.150	1	1	43191	95	0			

#### Panic exit devices for panic function locks, mortice version

Tarile exit devices for partie fortetion tocks, mortice version										
ТҮРЕ	DESCRIPTION	SPINDLE	SPINDLE	kg						
	DESCRIPTION	SPIN	CENTRE	UNIT	PCS.	ТҮРЕ	DIM.	HAND	FINISH PERS.	טרני
	<ul> <li>Black nylon casing</li> <li>Can be installed with Mito panic function locks</li> <li>Pre-set for single cylinder</li> </ul>	9	72	1.400	1 1	59616	00	0		
0	<ul> <li>Black nylon casing</li> <li>Can be installed with Mito panic function locks</li> <li>Pre-set for double cylinder</li> </ul>	9	72	1.350	1 1	59616	10	0		
	Black nylon casing     FOR SECONDARY LEAF OF A DOUBLE DOOR when			2.050	1 1	59647	00	0		
Ų	<ul> <li>a counter lock cannot be installed</li> <li>Panic exit devices series 59616 can be installed on the main leaf</li> <li>SUPPLIED AS STANDARD:</li> <li>Top strike item 1.07072.11.0</li> <li>Floor strike item 1.07003.11.0</li> <li>TO BE ORDERED SEPARATELY:</li> <li>Extended bolt set item 1.07081.12.0</li> </ul>									

### FAST Push panic exit devices, mortice version

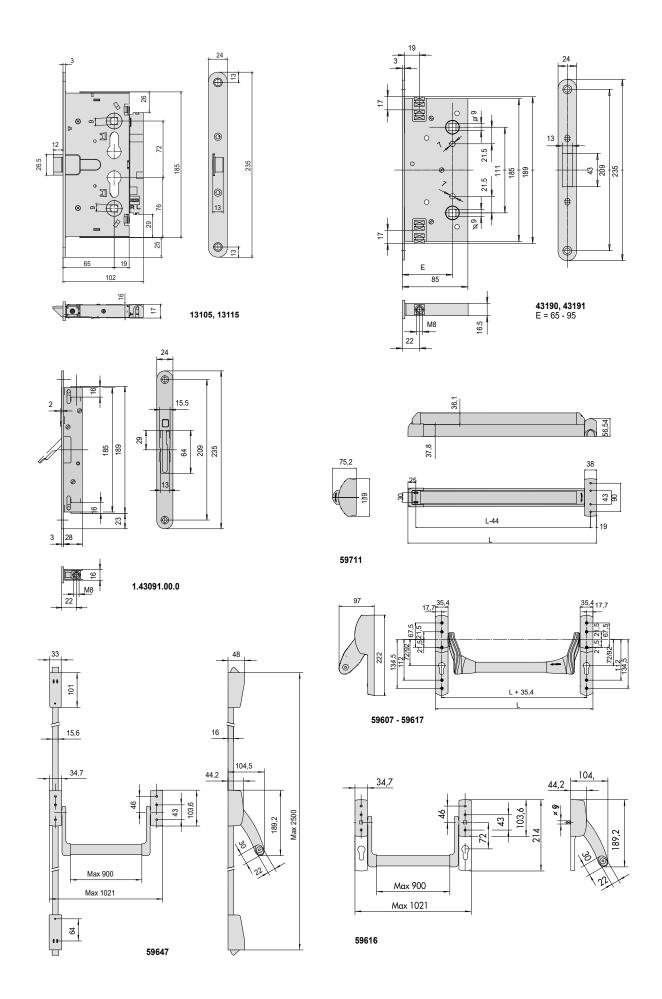
TYPE	DESCRIPTION	SPINDLE	CENTRE DISTANCE	kg				ITE	ΞМ			
2		SPI	CENTRE	UNIT	PCS.	ТУРЕ		DIM.	HAND	FINISH	PERS.	SPEC.
	<ul><li>Black aluminium casing</li><li>Can be installed with Mito panic function locks</li></ul>	8/9		1.900	1	596	07	10	0			
	<ul> <li>PVD satin-finished stainless steel treatment</li> <li>Can be installed with Mito panic function locks</li> </ul>	8/9		1.650	1	596	07	10	0	C2		
	<ul> <li>Black nylon casing</li> <li>Can be installed with panic function locks</li> </ul>	8/9	72	1.350	1	596	17	00	0			
		8/9	92	1.350	1	596	17	12	0			

## FAST Touch panic exit devices, rim version

TVD5	PESCENTION	DESCRIPTION	DESCRIPTION DESCRIPTION	DESCRIPTION	DESCRIPTION A	SPINDLE CENTRE DISTANCE	kg		ITEM							
TYPE	DESCRIPTION	SPIN	CENTRE	CENTRE	UNIT	PCS.		ТҮРЕ	DIW.	HAND	FINISH	PERS.	SPEC.			
	Can be installed with Mito panic function locks	8/9	1200	3.366	1	1	59711	00	0							
		8/9	840	2.592	1	1	59711	01	0							
	<ul> <li>PVD satin-finished stainless steel treatment</li> </ul>	8/9	1200	3.366	1	1	59711	00	0	C2						
	VERSION WITHOUT BAR SUPPLIED  Can be installed with Mito panic function locks	8/9	1200	2.366	1	1	59711	00	0	00	SB					
30																
	Bar to be installed with panic exit device item     1.59711.00/10.0.00.SB			1.00	1	1	06196	43	0							
	STANDARD FINISHES:  painted red															
	<ul> <li>BAR COLOUR OPTIONS</li> <li>Satin-finished anodised aluminium (fin. 62).</li> <li>Anodised bronze (fin. 64).</li> <li>Brass-plated (fin. A1 S</li> <li>Matt black (fin. 00).</li> <li>Red (fin. 41).</li> </ul>															
	• White (fin. 45). • Grey (fin. 97).															







#### **About Allegion**

Allegion (NYSE: ALLE) is a global pioneer in seamless access, with leading brands like CISA®, Interflex®, LCN®, Schlage®, SimonsVoss® and Von Duprin®. Focusing on security around the door and adjacent areas, Allegion secures people and assets with a range of solutions for homes, businesses, schools and institutions.

For more, visit allegion.com.



CISA SpA Via Oberdan 42 48018 Faenza (RA) Italy

Ph. +39 0546 677111 Fax +39 0546 677150

Customer Service and Technical Support +39 0546 188 0070











